# India beckons you.

Tourism & Hospitality













'It will not only be India's decade, but India's century'



# India: Fastest growing large economy

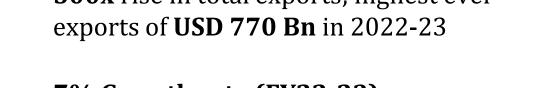


#### **Strong macroeconomic growth**

## Tourism as a key driver so far



75 years of democracy: 100x rise in GDP; currently at USD 3.5 Tn 500x rise in total exports; highest ever exports of USD 770 Bn in 2022-23





7% Growth rate (FY22-23)
5<sup>th</sup> largest economy;
jumped 6 positions since 2012



Annual **FDI doubled in last 8 years** (launch of Make in India in 2014); USD 35 Bn to USD 84 Bn in a decade

**\$143 Bn** GDP contribution of tourism

**\$30 Bn** Foreign exchange earnings (FEE) from tourism (2023-2024)

**88 Mn** Employment from Tourism (2023)

13 Mn International Tourist Arrivals (2023-24)

# India Overview – FDI received by Tourism & Hospitality



#### FDI worth USD 7.2 Bn (2000-2014)

#### **FDI worth USD 9.2 Bn (2014-2022)**



By 2030, the Tourism sector is estimated to contribute:

- USD 250 Bn to GDP and 137 Mn Jobs
- USD 56 Bn in Foreign Exchange Earnings (FEE)



- FDI is allowed under the automatic route in the tourism and hospitality
- FDI is allowed in tourism construction projects, including the development of hotels, resorts, and recreational facilities.

## India @2047: 25 Year roadmap



# India is set to become an economic powerhouse by 2047





#### **Economy**

3<sup>rd</sup> largest ~**USD 20 Tn** 



#### Per capita income

To grow 10x to  $\sim$ USD 20,000

#### **GDP**



Services GDP to grow **13x to ~USD 20 Tn**Manufacturing GDP to grow **15x to ~USD 6 Tn**;

Contribution	Now (2023)	Vision 2047*
Tourism GDP (in \$ Bn)	143	1000
Foreign exchange earnings (in \$ Bn)	30	400
Employment from Tourism (in Mn)	88	400
International Tourist Arrivals (in Mn)	13	100

## Significant policy reforms undertaken





- 100% FDI is allowed
   through the automatic route
   in tourism construction
   projects including
   development of hotels,
   resorts, and recreational
   facilities
- \$9.2 billion, investment in the Indian tourism and hospitality sector over last
   9 years (2014 22)



# **Ease of Doing Business** (EoDB)

- 79 positions jump in World Bank's EoDB rank over 5 years
- 300+ reforms across 72 action points for state governments
- 39,000+ compliances reduced to improve industrial ecosystem



# National Single Window System (NSWS)

- One-stop digital platform for all investor approvals, Centre & State
- Offers GIS-enabled repository of industrialgrade land available for investors

## Tourism in Mission Mode



#### Emphasis on transforming Tourism through increased budgetary allocation and policy reforms



**2.7X increase** in budget allocation for tourism over the last 9 years



~\$212 Mn allocated for development of tourism infrastructure (2023)



**50 destinations** to be developed as a complete package of tourism with a focus on sustainability



59 tourism air routes
approved as part of
Regional Connectivity
Scheme



e-Tourist Visa facility including e-business, e-medical and e-conference visa



Provisions for Increasing PPP for destination development and management

## Growing world class infrastructure will augment Tourism





**Railways** 

Urban Railways

Highways

**Ports** 



**Aviation** 

#1 Rail network in Asia (70,000 km+ railway track)

**10X Projected growth** by 2047

**#2 Road network** globally **2x** Projected Growth

**4X Port handling capacity** by 2047

**7X Increase in trips** by 2047

#### **India** now



8 Bn+ passengers



700 km



145,000 km



2,500 MMTPA+ handling capacity



200 Mn+ trips

#### **Vision 2047**

20 Bn+ passengers

7000 km

290,000 km

10,000 MMTPA+ handling capacity

1.5 Bn+ trips





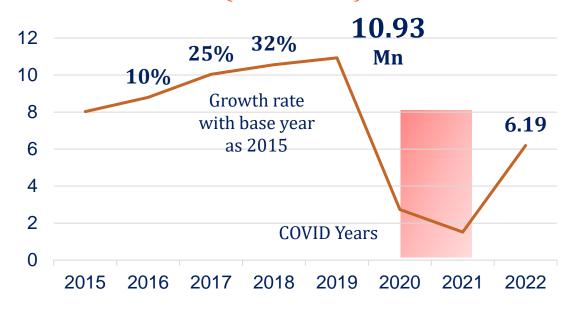
Why should you Invest in India?



# Robust growth in tourist arrivals and foreign earnings

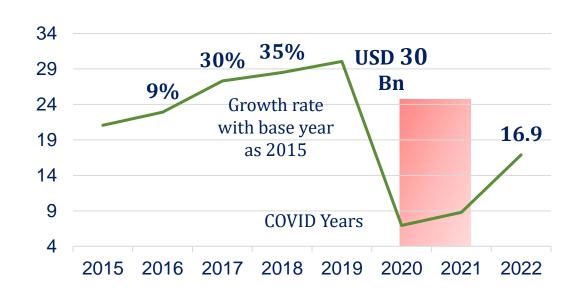


# Foreign Tourist Arrivals (FTAs) in India (In Millions)



**166% increase** in FTAs during January-April 2023 (~3.1 Mn) against January-April, 2022, points to **strong post-COVID recovery** 

# Foreign Exchange Earnings (FEEs) (In Billions)



**178% increase** in FEE during January-April 2023 (\$ 8.7 Bn) against January-April, 2022 indicating **strong post-COVID recovery** 

# India's demographic dividend and rising aspirational middle-class drive domestic tourism





# Largest share of young population

- India's Working Age
   Population is expected to
   take global lead by 2030;
   (1.04 Bn)
- The consumption power
   of this young population
   (median age ~28 years)
   will drive economic
   growth





# **Growing and aspirational** middle class

- India's middle class represents 31% of the population and is expected to be 60% (~1 Bn) by 2047
- This middle class has a strong inclination towards technology, values brands and lifestyle experiences





# Increased spending on Travel & Tourism

- ~678 Mn domestic tourist visits in 2021 (11% increase from 2020)
- \$157 Bn domestic
   visitor spending (2022);
   expected to grow at 8.5%
   CAGR to reach \$365 Bn
   by 2033

# India's competitive edge



## India's rich cultural heritage and diverse tourism offerings create a competitive edge



#### **Culture & Heritage**

40 UNESCO World Heritage Sites



#### **Eco-tourism**

100+ National parks and safaris



#### **Adventure Tourism**

25+ Land, Air and Waterbased activities



#### Wellness

State of the art Ayurveda, Yoga and medical centres



#### **Rural Tourism**

Vibrant culture, handicrafts, folk arts, festivals and fairs



#### **Beach Tourism**

7500+ kms coastline, 12 Blue Flag certified beaches



#### **Cruises**

20,000 kms navigable waterways, 200+ ports



#### **MICE tourism**

7<sup>th</sup> position in APAC region for meetings & conferences

# Despite growing demand, there is a shortfall in the supply of rooms



# Record breaking demand across destinations



Jammu and Kashmir witnessed highest tourist footfall in 75 years!
(18.8 Mn visitors in 2022, highest ever since Independence)



Kerala registers highest tourist footfall in 24 years! (19.6 Mn visitors in 2020)

# Shortfall in room supply in India compared to global peers

Region	Room Supply (Mn)	(Rooms/Per 1000 people)
World	17.00	2.17
USA	5.4	15.96
China	4.0	2.81
India	0.15	0.11

Even within the leisure segment, there is a shortfall of branded rooms in India (28,000) compared to major Southeast Asian cities; Bali (80,000), Phuket (44,000)

The demand-supply mismatch presents an opportunity to strengthen the Tourism sector





Diverse tourism offerings in India



# Culture and Heritage Tourism: India Overview



#### Faith based tourism - India market size (\$Bn)



#### **KEY HIGHLIGHTS**

India emerges as the **global pilgrimage destination**; 6.6 Mn foreign tourists (2022)

India is home to 4 major world regions, 40 UNESCO World Heritage sites

Rich diversity of art and culture; **50+ traditional art forms, 30+ cuisines** 

Rejuvenation of 41 pilgrimage sites across 25 states in India






## Eco Tourism: India Overview



#### **Eco Tourism - India market size (US \$ Bn)**



#### **KEY HIGHLIGHTS**

India has developed **Eco circuits across 6 states**which cover multiple
destinations

**Diverse ecologies** such as cold deserts, subtropical forests, river plains, mangroves and deserts

Eco Tourism recognized as a **key vehicle to** achieve UN SDGs

India released **National Strategy for Eco Tourism** 





## Wellness Tourism: India Overview



#### Wellness Tourism - India market size (US \$ Bn)



#### **KEY HIGHLIGHTS**

India's competitive advantage lies in affordable, high quality medical services

India ranked 10<sup>th</sup> globally for medical tourism
(Medical Tourism Index 2020-21)

2 Mn patients annually benefit from world-class medical & Ayurvedic treatments in India

'Heal in India' campaign launched for medical and wellness tourism; e-visas for 156 nations





## Adventure Tourism: India Overview



#### **Adventure Tourism - India market size (US \$ Bn)**



#### **KEY HIGHLIGHTS**

70% of Himalayan range, **7000+ Kms coastline** 

One of the three countries in the world with **both hot and cold deserts** 

usd 2900- average spend per head by foreign travelers for adventure travel (India)

**25+ adventure verticals** across land, air and water

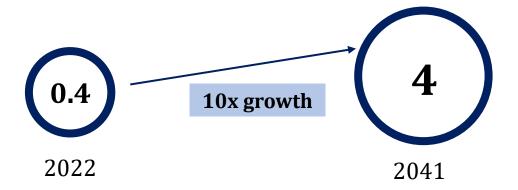




## Cruise Tourism: India Overview



#### Projected passenger growth for cruise tourism (Mn)




#### **KEY HIGHLIGHTS**

Economic potential of cruise tourism is expected to reach USD 5.5 Bn from USD 110 Mn

India's strategic location enables **24,000 Kms** cruise coastline of Indian Ocean rim

4 theme based coastal destination circuits have been developed (Maritime India Vision 2030)

1300+ islands, 400+ rivers and 200+ ports
provide a unique opportunity

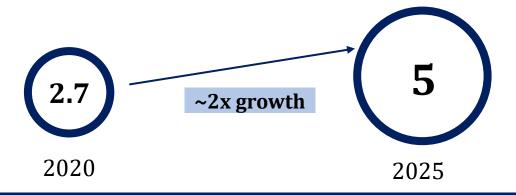


India is home to world's longest river cruise-Ganga Vilas, which traverses 32,000 Kms across 51 days, covering 27 river systems

# MICE Tourism (Meetings, Conferences, Exhibitions)



#### MICE Tourism - India market size (US \$ Bn)



#### **KEY HIGHLIGHTS**

70+ convention centers
capable of hosting world
class events

India ranks 28<sup>th</sup> globally in terms of meetings conducted (ICCA 2022)

Asia Pacific emerging as the global hotspot for MICE, saturation in matured US & EU markets As part of **India's G20**presidency, 215
meetings being held in 55
locations











## Investment opportunities



#### Two key investment pathways

**Pure Private Partnership** 

Ownership and equity for these projects will rests solely with the private firm.

**42 Projects** 

\$1,642 USD Mn

**Public - Private Partnership** 

Government shall be an equity partner through route of either providing land, or an equal partner through investment into the project

348 Projects

\$5,628 USD Mn

### Sub sector wise opportunities

	\$ USD Mn	#Projects
Hotels & Accommodation	1,556	175
Tourism (Leisure, Adventure)	1,145	69
Eco Tourism (Coastal + Eco)	521.5	48
Connectivity	772	28
MICE	203	8
Others	3,069	62
	7,267	390

## Get in touch





**E-Mail:** <u>tourism@investindia.org.in</u>

**Address:** Vigyan Bhawan Annexe

Maulana Azad Road

New Delhi- 110011

https://www.investindia.gov.in/sector/tourism-hospitality